Product Specification

WN7511E 2-LF-MT

IEEE 802.11n USB2.0 Adapter

v.04

Table of Contents

Chapter 1 Introduction	
1. Introduction	4
1.1 Product Features	4
1.2 Applications	4
Chapter 2 Hardware	5
2.1 General Overview	5
2.2 Hardware Architecture	5
2.3 Main Chipset Information	5
2.6 Pin Define	7
2.7 Antenna Cable	8
Chapter 3 Software	11
3.1 Operating System Supported	11
3.2 Wireless Mode Supported	11
3.3 Security	11
3.4 Configuration	11
Chapter 4 Appearance	12
Chapter 5 Specifications	13
Table 1: Modulation Scheme and Nominal Transmit Power	15

Revision History

Edition #		Reason for revision	Issue date	Written by
V 0.1	٠	Initial Document	2009/0918	Troy Chen
V 0.2	٠	Update PCB outline & Antenna cable	2009/12/11	Andre Lin
V 0.3	٠	Update photo for Chapter 2.6	2010/02/10	Andre Lin
V 0.4		Edited photo for Chapter 2.6	2010/03/09	Andre Lin

Chapter 1 Introduction

1. Introduction

WN7511E is a wireless 1x1 802.11n USB Adapter which enables wireless networking systems to attain data communication speeds up to 150 megabits-per-second (Mbps), while remaining backward compatible to the existing installed base of Wi-Fi systems worldwide. It supports operation to the IEEE 802.11b and IEEE 802.11g ,and draft IEEE 802.11n standards. WN7511E will enable a next generation of high-data-rate platforms for operation in the 2.4 GHz band that deliver a five-fold speed increase. The cost and performance advantages will make it an ideal solution for high bandwidth enterprise applications, such as wireless video conferencing and large file transfers. It is compatible with 802.11g standard's mandatory modulation schemes—Complementary Code Keying (CCK), which is used in 802.11b, and Orthogonal Frequency Division Multiplexing (OFDM), used in 802.11g and draft 802.11n. Using CCK ensures backward-compatibility with the installed Wi-Fi 802.11b base, while OFDM provides the speed required for today's high-bandwidth applications.

1.1 Product Features

- High speed for wireless LAN connection, RX up at 150 Mbps data rate.
- Backward compatible to the existing IEEE 802.11b/g WLAN infrastructure.
- Support USB2.0

1.2 Applications

• WiFi Module for TV

Chapter 2 Hardware

2.1 General Overview

- USB 2.0 Interface and 802.11 n chipset-on-board design.
- ♦ 1 antenna connector

2.2 Hardware Architecture

BRCM 4319

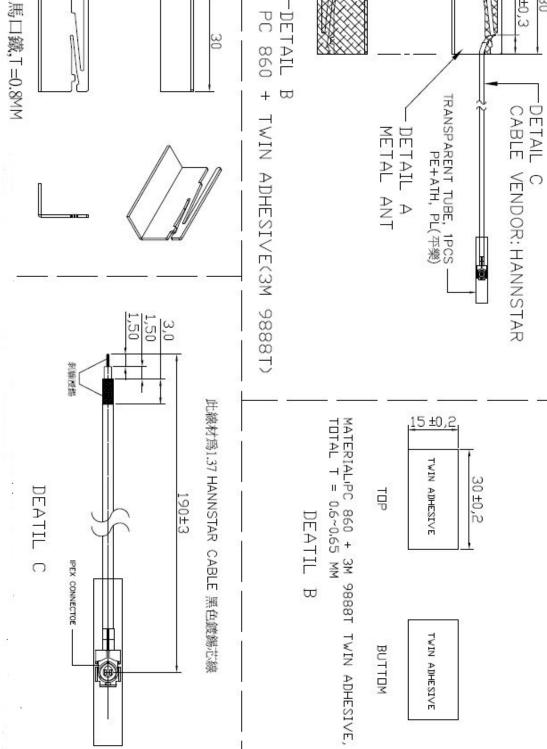
2.3 Main Chipset Information

BRCM 4319: Dual-band 2.4 GHz 802.11 b, g, and n. integrated with MAC/Baseband/RF

2.6 Pin define





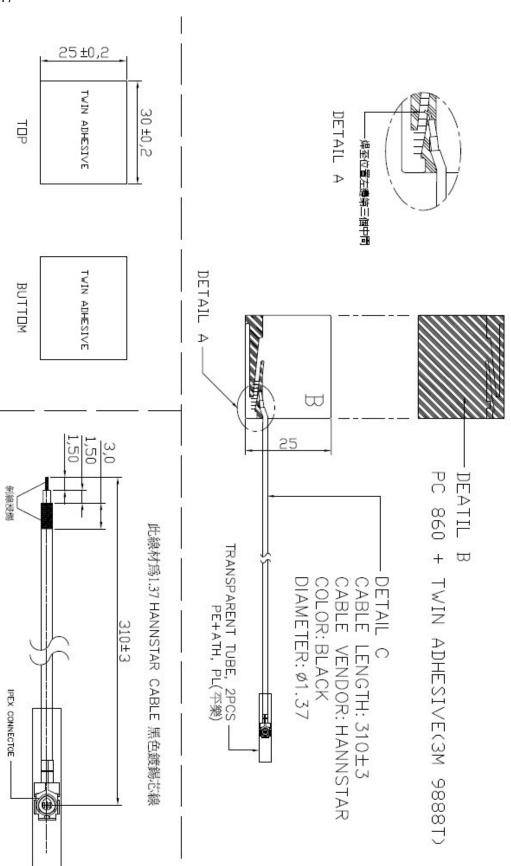


2.7 Antenna Cable

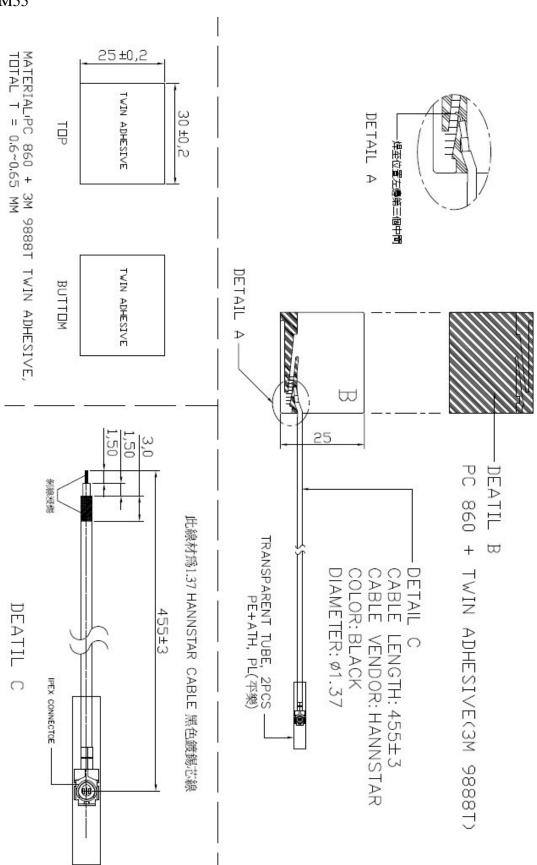
15

M22

M47



M55



Chapter 3 Software

3.1 Operating System Supported

- Windows 2000, XP, Vista
- 3.2 Wireless Mode Supported
- AP (Infrastructure) Client mode

3.3 Security

- AP (Infrastructure) mode supports
 - Static WEP that support both 64 and 128 bit keys.
 - WPA(TKIP) with PSK
- Ad-hoc mode supports
 - None (plaintext)
 - Static WEP that supports both 64 and 128 bit keys.

Chapter 4 Appearance

TBD

Chapter 5 Specifications

♦ Frequency Band:

Draft 802.11n Radio: 2.4 GHz 802.11g Radio: 2.4 GHz 802.11b Radio: 2.4 GHz USA – FCC

2412~2462MHz (Ch1~Ch11) 2412~2462MHz (Ch1~Ch11) 2412~2472MHz (Ch1~Ch13) 2412~2484MHz (Ch1~Ch14)

• Operating Channels:

IEEE 802.11b/g/n compliant:

11 channels (US, Canada)

Japan – STD-T66/STD-33

13 channels (ETSI)

Canada - IC

Europe - ETSI

14 channels (Japan)

- Transmit Power and Sensitivity: TX Output Power:(Typical)
 - 11g 16.5 +/- 1 dBm
 - 11n 12 +/- 1 dBm

Rx Sensitivity:(Typical)

- -88 dBm @6 Mbps
- -87 dBm @9 Mbps
- -84 dBm @12 Mbps
- -81dBm @18 Mbps
- -79dBm @24 Mbps
- -75dBm @36 Mbps
- -71dBm @48 Mbps

-70 dBm @54 Mbps

- -64 dBm @64-QAM, 20MHz channel spacing
- -61 dBm @64-QAM, 40MHz channel spacing
- Modulation

DBPSK @1Mbps DQPSK@2Mbp CCK@5.5/11Mbps BPSK@6/9 Mbps QPSK@12/18Mbps 16-QAM@24Mbps 64-QAM@48/54Mpb and above, RX up to 150Mbps

- Current consumption(5V DC): TX: 170mA, HT20; 180mA, HT40 at 3.3V RX: 160mA, HT20; 160 mA HT40 at 3.3V Idle: 90mA Radio off 52mA
- Operating Temperature: 0 ~ 40 °C ambient
- Storage Temperature: -10 ~ 70 °C ambient
- Humidity: 5 ~ 90% and must be non-condensing
- Regulation and certification compliance available:
 - ♦ WHQL
 - ♦ ETSI/CE
 - ♦ ESD: EN61000-4-2, which specifies 4kV contact and 8kV air discharge.

References

- BRCM Reference Design Functional Specification
- IEEE 802.11b Standard Specification
- IEEE 802.11g Standard Specification
- IEEE 802.11n draft Standard Specification

The drawings, specifications and the data contain herein are the exclusive property of Arcadyan Technology Corp. issued in strict confidence and shall not, without the prior written permission of Arcadyan Technology Corp., be reproduced, copied or used, in parts or as a whole, for any purpose whatsoever, except the manufacture of articles for Arcadyan Technology Corp.

Arcadyan makes no warranties with respect to the correctness, accuracy or wholeness of this specification. The information in this document is subject to change without notice. Arcadyan reserves the right to make revisions to this document and the product described herein without obligation to notify any person or entity of any such changes.

Federal Communication Commission Interference Statement

This equipment has been tested and found to comply with the limits for a Class B digital device, pursuant to Part 15 of the FCC Rules. These limits are designed to

provide reasonable protection against harmful interference in a residential installation. This equipment generates, uses and can radiate radio frequency energy and, if not installed and used in accordance with the instructions, may cause harmful interference to radio communications. However, there is no guarantee that interference will not occur in a particular installation. If this equipment does cause harmful interference to radio or television reception, which can be determined by turning the equipment off and on, the user is encouraged to try to correct the interference by one of the following measures:

- Reorient or relocate the receiving antenna.
- Increase the separation between the equipment and receiver.
- Connect the equipment into an outlet on a circuit different from that to which the receiver is connected.
- Consult the dealer or an experienced radio/TV technician for help.

FCC Caution: Any changes or modifications not expressly approved by the party responsible

for compliance could void the user's authority to operate this equipment.

This device complies with Part 15 of the FCC Rules. Operation is subject to the following two conditions: (1) This device may not cause harmful interference, and (2) this device must accept any interference received, including interference that may cause undesired operation.

For product available in the USA/Canada market, only channel 1~11 can be operated. Selection of other channels is not possible.

This device and its antenna(s) must not be co-located or operation in conjunction with any other antenna or transmitter.

IMPORTANT NOTE:

FCC Radiation Exposure Statement:

This equipment complies with FCC radiation exposure limits set forth for an uncontrolled environment. This equipment should be installed and operated with minimum distance 20cm between the radiator & your body.

IMPORTANT NOTE:

This module is intended for OEM integrator. The OEM integrator is still responsible for the FCC compliance requirement of the end product, which integrates this module.

20cm minimum distance has to be able to be maintained between the antenna and the users for the host this module is integrated into. Under such configuration, the FCC radiation exposure limits set forth for an population/uncontrolled environment can be satisfied.

Any changes or modifications not expressly approved by the manufacturer could void the user's authority to operate this equipment.

USERS MANUAL OF THE END PRODUCT:

In the users manual of the end product, the end user has to be informed to keep at least 20cm separation with the antenna while this end product is installed and operated. The end user has to be informed that the FCC radio-frequency exposure guidelines for an uncontrolled environment can be satisfied. The end user has to also be informed that any changes or modifications not expressly approved by the manufacturer could void the user's authority to operate this equipment. If the size of the end product is smaller than 8x10cm, then additional FCC part 15.19 statement is required to be available in the users manual: This device complies with Part 15 of FCC rules. Operation is subject to the following two conditions: (1) this device may not cause harmful interference and (2) this device must accept any interference received, including interference that may cause undesired operation.

LABEL OF THE END PRODUCT:

The final end product must be labeled in a visible area with the following " Contains TX FCC ID: MDZM220NV-WL ". If the size of the end product is larger than 8x10cm, then the following FCC part 15.19 statement has to also be available on the label: This device complies with Part 15 of FCC rules. Operation is subject to the following two conditions: (1) this device may not cause harmful interference and (2) this device must accept any interference received, including interference that may cause undesired operation.