

### AP6010DN-AGN Wireless LAN Access Point V200R001C00 **Product Description**

lssue 01 Date 2012-05-30



HUAWEI TECHNOLOGIES CO., LTD.

#### Copyright © Huawei Technologies Co., Ltd. 2012. All rights reserved.

No part of this document may be reproduced or transmitted in any form or by any means without prior written consent of Huawei Technologies Co., Ltd.

#### **Trademarks and Permissions**

and other Huawei trademarks are trademarks of Huawei Technologies Co., Ltd.

All other trademarks and trade names mentioned in this document are the property of their respective holders.

#### Notice

The purchased products, services and features are stipulated by the contract made between Huawei and the customer. All or part of the products, services and features described in this document may not be within the purchase scope or the usage scope. Unless otherwise specified in the contract, all statements, information, and recommendations in this document are provided "AS IS" without warranties, guarantees or representations of any kind, either express or implied.

The information in this document is subject to change without notice. Every effort has been made in the preparation of this document to ensure accuracy of the contents, but all statements, information, and recommendations in this document do not constitute a warranty of any kind, express or implied.

#### Huawei Technologies Co., Ltd.

Address: Huawei Industrial Base Bantian, Longgang Shenzhen 518129 People's Republic of China

Website: http://www.huawei.com

Email: support@huawei.com

### Contents

1 Product Orientation and Characteristics	1
2 Product Structure	5
3 Functions and Features	7
4 Technical Specifications	9

# **1** Product Orientation and Characteristics

#### **Product Orientation**

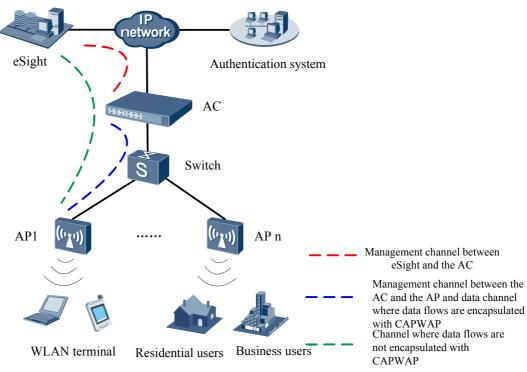
The AP6010DN is a standard indoor dual-band 2x2 MIMO access point (AP) that supports 2.4 GHz and 5 GHz frequency bands. It complies with IEEE 802.11a/b/g/n connects a large number of users, and works as a Fit AP. The AP6010DN has the following advantages:

- High reliability
- High security
- Simple network deployment
- Automatic AC discovery and configuration
- Real-time management and maintenance

The AP6010DN is recommended for use in buildings with a simple structure, small area, a high density of users, and require a high capacity, for example, small-scale meeting rooms, bars, and entertainment places. The AP6010DN APs can be flexibly deployed in these places and work in both Fit AP and bridge mode.

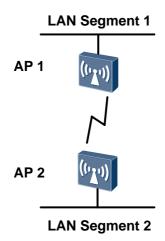
The AP6010DN is for use in Fit AP and bridge networking scenarios.

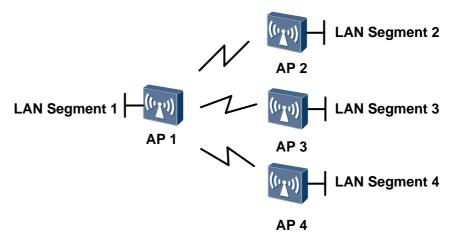
Figure 1-1 Fit AP networking



In this networking, the AP6010DN functions as a Fit AP that provides only data forwarding functions. The AC is responsible for user access, authentication, AP management, and configurations of security protocols, routing, and QoS.

Figure 1-2 WDS networking (point-to-point)





**Figure 1-3** WDS networking (point-to-multipoint)

In this networking, the AP6010DN connects two or more independent wired or wireless LANs through wireless links. In a Wireless Distribution System (WDS), the AP6010DN supports point-to-point, point-to-multipoint networking modes. The AP implements wireless bridging and access functions using 5 GHz and 2.4 GHz frequency bands.

#### **Product Characteristics**

The AP6010DN has the following characteristics on the WLAN.

Product Characteristics	Description
Highly reliable wireless access	<ul> <li>Complies with IEEE 802.11 a/b/g/n.</li> <li>Provides a maximum rate of 300 Mbit/s for each radio.</li> <li>Uses Wi-Fi Multimedia (WMM) to implement priority scheduling based on the service type (voice, video, or data), and implements end-to-end QoS through priority mapping on wireless and wired interfaces.</li> <li>Supports wired link integrity check.</li> <li>Supports load balancing.</li> <li>Supports roaming without service interruptions.</li> <li>Supports AC hot standby.</li> <li>Supports the beamforming technique.</li> <li>Uses the latest 802.11n chip to increase the performance by 20%.</li> <li>Has a strong coverage capability.</li> </ul>
Comprehensive user access control capability	<ul> <li>Supports access control lists (ACLs) and user access controls based on user group policies.</li> <li>Provides per-user bandwidth management.</li> <li>Supports user isolation policies.</li> </ul>
High security	The AP6010DN supports multiple authentication and encryption modes and provides various measures to enhance system security:

Product Characteristics	Description
	<ul> <li>Wired Equivalent Privacy (WEP)</li> <li>Wi-Fi Protected Access (WPA)/WPA2</li> <li>WLAN Authentication and Privacy Infrastructure (WAPI)</li> <li>802.1x</li> <li>Detection of unauthorized APs</li> </ul>
Flexible networking and environment adaptability	<ul> <li>For use in Fit AP and WDS networking scenarios.</li> <li>Automatically selects the transmission rate, channel, and transmit power to adapt to multiple radio environments and limit interference in real time.</li> <li>Adjusts bandwidth allocation based on the number of users and radio environment.</li> </ul>
Simple device management and maintenance	<ul> <li>Automatically discovers ACs and loads the AC (plug-and-play) configuration.</li> <li>Supports batch upgrade.</li> <li>Monitored by the NMS in real time. You can remotely configure APs and locate faults on APs using the NMS.</li> <li>Supports the Link Layer Discovery Protocol (LLDP) to implement automatic link discovery and obtain the network topology.</li> </ul>

## **2** Product Structure

#### Appearance

Figure 2-1 shows the appearance of the AP6010DN.

The actual device appearance may differ from the figure, but the appearance does not affect device

Figure 2-1 Appearance of the AP6010DN



#### Ports

Figure 2-2 shows ports on the AP6010DN.

#### Figure 2-2 Ports of the AP6010DN



- 1. Console port.
- 2. ETH/PoE: 10/100/1000M port, which connects to the Ethernet. The port can connect to a PoE switch or a PoE power source to receive power.

- 3. Default: restores factory settings.
- 4. Power input port: 12 V DC.

#### **LED Indicators**

Туре	Color	Frequency	Description	
Default status	Green	Steady on	The AP is just powered on.	
Runnin g	Green	0.5 Hz	The system is running properly, the Ethernet connection is correct, and STAs are associated with the AP.	
		0.2 Hz	The system is running properly, the Ethernet connection is correct, no user is connected, and the system is in low power consumption state.	
Alarm	Green	4 Hz	<ul><li>The AP is being upgraded.</li><li>The CAPWAP tunnel is disconnected.</li><li>The AP is running properly, but does not go online.</li></ul>	
Error	Red	Steady on	A fault that affects services occurs and cannot be rectified automatically. For example, the system fails to load the DRAM or system software. The fault needs to be rectified manually.	

# **3** Functions and Features

#### Functions and Features Supported by the AP6010DN

#### Table 3-1 Features

Features	Description						
WLAN features	• Compliance with IEEE 802.11a/b/g/n, providing a maximum rate of 300 Mbit/s for each radio						
	• Priority mapping and packet scheduling based on a Wi-Fi Multimedia (WMM) profile to implement priority-based data processing and forwarding						
	• Automatic and manual rate adjustment (the rate is adjusted automatically by default)						
	• WLAN channel management and channel rate adjustment:						
	- Number of 802.11a channels: 27						
	- Number of 802.11b/g channels: 13						
	<ul> <li>Number of 802.11n channels: 13 at 2.4 GHz</li> <li>27 at 5 GHz</li> </ul>						
	• Automatic channel scanning (the AP6010DN scans channels used by other APs, measures their interference, and reports the scanning result to the AC to trigger channel adjustment)						
	• Service set identifier (SSID) hiding						
	• Signal sustain technology (SST)						
	STA power-saving mode						
	Control and Provisioning of Wireless Access Points (CAPWAP)						
	Automatic AC discovery						
Network	Compliance with IEEE 802.3u						
features	<ul> <li>Ports: Auto-negotiation of the rate and duplex mode and automatic switching between the Media Dependant Interface (MDI) and Media Dependant Interface Crossover (MDI-X) mode</li> </ul>						
	• 1024 unicast MAC addresses						
	VLAN assignment based on SSIDs						
	VLAN aggregation on uplink Ethernet ports						

Features	Description
	• 4093 VLAN IDs (1-4093) and 16 virtual APs (VAPs)
	• Uplink ports in tagged and untagged mode
	• DHCP client
	• PPPoE dialup
	Centralized data forwarding and local data forwarding
	• STA isolation in the same VLAN
	• ACL
	• LLDP
QoS features	• Priority mapping and packet scheduling based on WMM profiles to implement priority-based data processing and forwarding
	WMM parameter management for each radio frequency
	WMM power saving
	• Priority mapping for upstream packets and flow-based mapping for downstream packets
	Queue mapping and scheduling
	User-based bandwidth limiting
	• Adaptive bandwidth allocation (the system dynamically adjusts bandwidth based on the number of users and radio environment)
Security	Open system authentication
features	WEP authentication/encryption
	WPA/WPA2 authentication and encryption
	• 802.1x authentication and encryption
	WAPI authentication and encryption
	SMS4 decryption for data packets
	• Wired link integrity check (the AP stops sending radio signals if the tunnel between the AP and AC is terminated)
Maintenance	AP management and maintenance by the AC
features	• Plug-and-play: automatic AC discovery and automatic configuration loading
	• Batch upgrade
	• Debugging using Telnet and the serial interface
	• Real-time configuration monitoring and fast fault location by using the NMS
	System status alarm

### $\square$ **Technical Specifications**

#### Specifications

Item		Description
Technical specifications	Dimensions (H x W x D)	50 mm x 180 mm x 180 mm
	Weight	0.4 kg
	System memory	<ul><li>128 MB DRAM</li><li>32 MB flash memory</li></ul>
Power specifications	Power input	<ul> <li>DC 12V±10%</li> <li>POE Power:-48V DC</li> </ul>
	Maximum power consumption	10.2 W <b>NOTE</b> The maximum power consumption depends on local laws.
Environment parameters	Operating temperature	-10°C to +50°C
	Storage temperature	-40°C to +70°C
	Humidity	5% to 95% (non-condensing)
	Waterproof grade	IP31
	Altitude	-60m to 4000 m

Table 4-1 Specifications of the AP6010DN

#### **Antenna Parameters**

Item	Description					
Antenna type	Built-in antenna					
Antenna gain	2.4G: 4 5G: 5dF					
Maximum number of concurrent users	≤ 128					
Maximum transmit power	<ul> <li>You a ste</li> <li>You step</li> <li>NOTE</li> </ul>	step of 1 dBm.				
Maximum number of non-overlap ping channels	2.4 GHz • 802.11b/g = 20 MHz: 3 • 802.11n = 20 MHz: 3 = 40 MHz: 1			5 GHz • 802.11a = 20 MHz: 21 • 802.11n = 20 MHz: 21 = 40 MHz: 9		
Channel rate	802.11b: 1, 2, 5.5, and 11 Mbit/s					
	802.11g	g: 6, 9, 12, 18, 24	, 36, 48, and 54 N	/lbit/s		
	802.11r	n data rate (2.4 G	Hz and 5 GHz)	-i		
	MCS	GI=800 ns	1	GI=400 ns		
	index	20 MHz (Mbit/s)	40 MHz (Mbit/s)	20 MHz (Mbit/s)	40 MHz (Mbit/s)	
	0	6.5	13.5	7.2	15	
	1	13	27	14.4	30	
	2	19.5	40.5	21.7	45	
	3	26	54	28.9	60	
	4	39	81	43.3	90	
	5	52	108	57.8	123	
	6         58.5         121.5         65         135					

Table 4-2 Antenna parameters of the AP6010DN

Item	Description							
	7	65		135	135 72.2			150
	8	13		27		14.4		30
	9	26		54		28.9		60
	10	39		81		43.3		90
	11	52		108		57.8		120
	12	78		162		86.7		180
	13	104		216		115.6		240
	14	117		243		130		270
	15	130		270		144.4		300
	NOTE Modulation coding scheme (MC modulation, coding rate, and dat Guard interval (GI): indicates the packets.			nd data rate. tes the period in			he radio	
Receiver sensitivity	2.4 GHz			2.4GHz		5G		
Sensitivity	802.11b		∕ſb/a	802.11g (non-HT20) • -92 dBm @ 6 Mb/s		802.11a (non-HT20) • -89 dBm @ 6 Mb/s		
	<ul> <li>-97 dBm @ 1 Mb/s</li> <li>-92 dBm @ 2 Mb/s</li> </ul>		<ul> <li>-91 dBm @ 9 Mb/s</li> </ul>		<ul> <li>-88 dBm @ 9 Mb/s</li> </ul>			
		<ul> <li>-92 dBm @ 2 Mb/s</li> <li>-92 dBm @ 5.5 Mb/s</li> </ul>		<ul> <li>-90 dBm @ 12 Mb/s</li> </ul>		<ul> <li>-85 dBm @ 12 Mb/s</li> </ul>		
		<ul> <li>-90 dBm @ 11 Mb/s</li> </ul>		<ul> <li>-87 dBm @ 18 Mb/s</li> </ul>		• -83 dBm @ 18 Mb/s		
			• -83 dBm @ 24 Mb/s		• -8	0 dBm @ 24 Mb/s		
				• -80 dBm @ 36 Mb/s		• -76 dBm @ 36 Mb/s		
				• -76 dBm @ 48 Mb/s		• -71 dBm @ 48 Mb/s		
				• -74 dBm @ 54 Mb/s		• -70 dBm @ 54 Mb/s		
	2.4 GHz		2.4 G	GHz 5G			5G	
	802.11n	(HT20)	802.1	1n (HT40) 802.11n (HT		2.11n (H7	(20)	802.11n (HT40)
	• -92 d MCS	$\bigcirc$		<u> </u>		-88 dBm MCS0/8		<ul> <li>-85 dBm @ MCS0/8</li> </ul>
	• -89 d MCS	0		0		-85 dBm MCS1/9	0	• -80 dBm @ MCS1/9
		lBm @ 32/10	0		• -84 dBm @ MCS2/10		0	• -78 dBm @ MCS2/10
	• -82 d MCS	lBm @ 3/11	• -79 dBm (		•	-77 dBm MCS3/1	$\sim$	• -74 dBm @ MCS3/11
		lBm @			•	-74 dBm MCS4/12	a	• -71 dBm @ MCS4/12
		lBm @	• -7	2 dBm @ ICS5/13	•	-70 dBm MCS5/1	a	<ul> <li>-67 dBm @ MCS5/13</li> </ul>
		lBm @		0 dBm @	•	-68 dBm		• -65 dBm @

Item	Description			
	MCS6/14	MCS6/14	MCS6/14	MCS6/14
	• -71 dBm @ MCS7/15	• -68 dBm @ MCS7/15	• -67 dBm @ MCS7/15	• -63 dBm @ MCS7/15

#### **Standards Compliance**

- Safety standards
  - UL 60950-1
  - IEC 60950-1
  - EN 60950-1
  - GB 4943
- Radio standards
  - ESTI EN 300 328
  - ESTI EN 301 893
  - Part 15C:15.247
  - Part 15E:15.407
  - RSS-210
- EMC standards
  - EN 301.489-1
  - EN 301.489-17
  - FCC Part 15 (15.107,15.109,15.247,15.407)
  - ICES-003
  - YD/T 1312.2-2004
  - EN55022 (Class B)
- IEEE standards
  - IEEE 802.11a/b/g
  - IEEE 802.11n
  - IEEE 802.11h
  - IEEE 802.11d
  - IEEE 802.11e
- Security standards
  - 802.11i, Wi-Fi Protected Access 2 (WPA2), WPA
  - 802.1x
  - Advanced Encryption Standards (AES), Temporal Key Integrity Protocol (TKIP)
  - EAP Type(s)
- Environment standards
  - ETSI 300 019-2-1
  - ETSI 300 019-2-2
  - ETSI 300 019-2-3
- EAP types

- EAP-TLS/TTLS, PEAP, EAP-MD5, EAP-SIM
- Multimedia
  - WMM<sup>TM</sup>