



## **Quick Install Guide** DGL-4500



## **Remove Contents from the Box**

Power Adapter







Wizard)



Stand



DGL-4500 Gaming Router (3 detachable antennas included)

CD-ROM (Includes manual and Router Setup

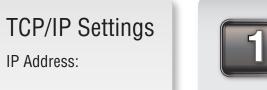
Ethernet Cable

# **Getting Started**

The DGL-4500 includes a Quick Router Setup Wizard CD. Insert the CD to run the Setup Wizard to guide you quickly through the installation process. If you would like to manually connect and configure your router, follow the steps below.

- Please configure the router with the computer that was last connected directly to your modem.
- If you were using the USB connection before using the router, then you must turn off your modem, disconnect the USB cable and connect an Ethernet cable to the Internet port on the router, and then turn the modem back on. In some cases, you may need to call your ISP to change connection types (USB to Ethernet).
- If you have DSL and are connecting via PPPoE, make sure you disable or uninstall any PPPoE software such as WinPoet, Broadjump, or Enternet 300 from your computer or you will not be able to connect to the Internet.

## **Hardware Installation**

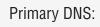


Unplug the power from your broadband modem and shut down your computer.

**Broadband Modem** Section View of Rear Panel

Subnet Mask:

Default Gateway:





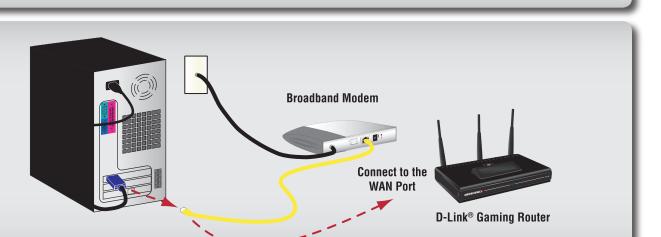
2

Connect the end of the Ethernet cable removed from your computer to the WAN port on the router.

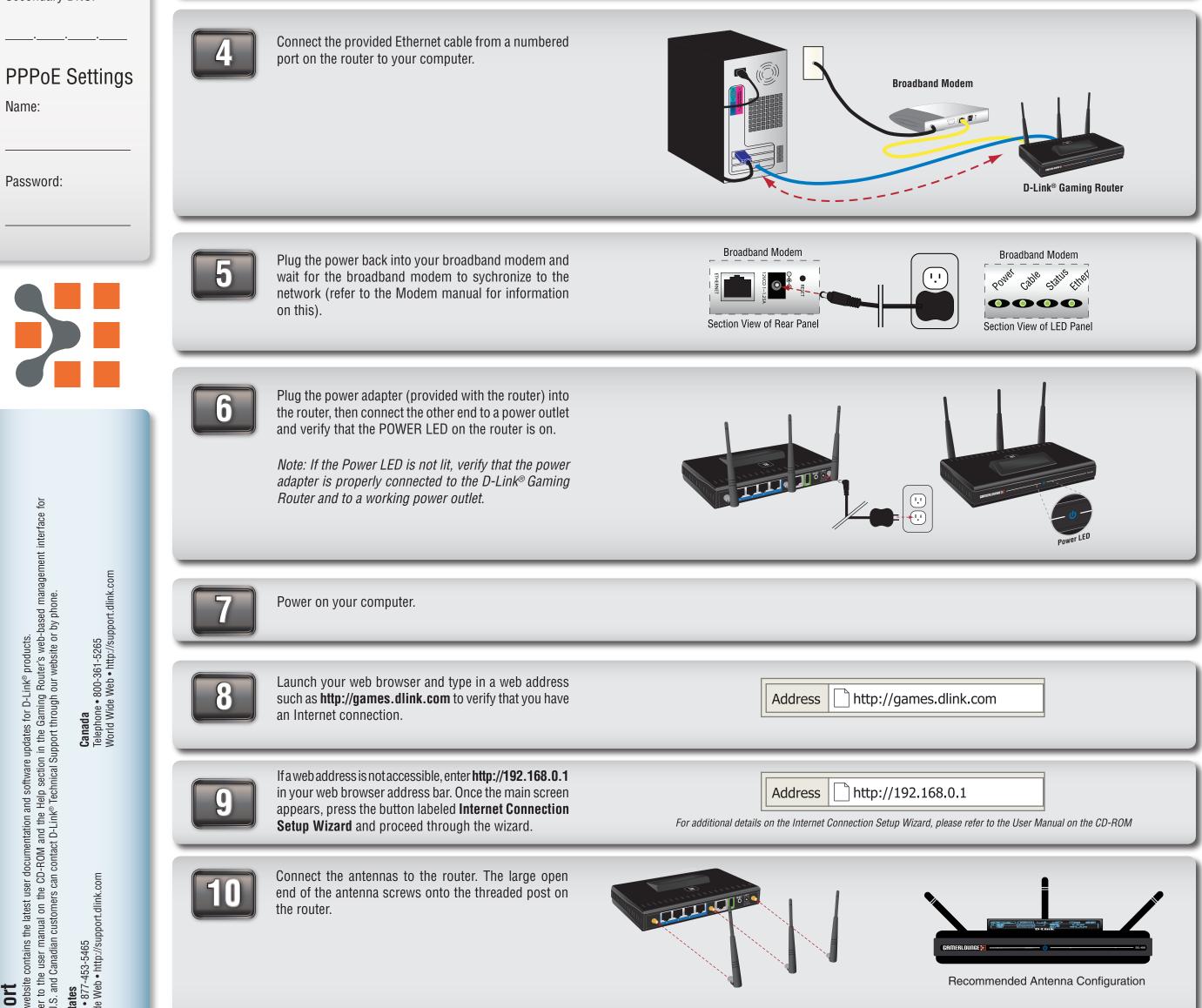
Disconnect the Ethernet cable connected from your

computer to your broadband modem. Leave the end

connected to your broadband modem attached.



Secondary DNS:





다

#### © 2007 D-Link Systems, Inc. All rights reserved. Trademarks or registered trademarks are the property of their respective holders. Software and specifications subject to change without notice. Version 1.0 August 17, 2007



### powered by gamefuel™



# Nothing ruins a frag-fest faster than lag. GameFuel<sup>™</sup> allows you to customize your network settings to prioritize game traffic so your roommate doesn't hog all the bandwidth while downloading tracks from his favorite 80's hair band.



#### ©2007 D-Link Corporation/D-Link Systems, Inc. All rights reserved. D-Link, the D-Link logo, Xtreme N, the Xtreme N logo, Duo, GamerLounge, GameFuel, and the GameFuel logo are tra-Vista is either a registered trademark or trademark of Microsoft Corporation in the United States and/or other countries. Windows is a registered trade I trademarks or trademarks of Sierra Entertainment, Inc. in the U.S. and/or other countries. All other trademarks are property of their respective owne